

Introduction to e-Submission of Commission Income

Contents

e-Submission of Commission Income	2
e-Submission process	3
Amend submitted records	4
What should commission earners do during e-Filing?	5

e-Submission of Commission Income

What is e-Submission of Commission Income?

Under e-Submission of Commission Income, organisations report the commission payment details to IRAS electronically for services rendered by its **non-employees**. This includes:

- Individuals: A self-employed who performs work for others (e.g. provide a service) under a contract for service and is in a position to earn a business profit/loss. His/her income is derived from providing professional or personal services to bring in the sales/revenue for the organisation.
- Non-individuals: Other organisations



To participate in e-Submission of Commission Income, please complete the Registration Form.

e-Submission process

The e-Submission of Commission Income information commences on <u>2 Jan</u> annually. There are 3 steps to the submission process:



Step 1: Get the information ready

Non-Individuals:

✓ Unique Entity

✓ Registered name

Number (UEN)

a. Particulars of commission earners

Individuals:

- ✓ Name
- ✓ NRIC/FIN
- ✓ Nationality
- ✓ Gender
- ✓ Date of Birth
- ✓ Designation

b. Amount of gross commission

Include referral fee, other allowance, incentives payment, etc. earned within the year.

For more information, please refer to Frequently Asked Questions (FAQs) on Preparing Information for e-Submission of Commission Income.



Step 2: Choose mode of submission

Use 'Submit Commission Records' at myTax Portal

For organisations that do not have their own software to prepare the commission file.

Submit commission information directly to IRAS via Application Programming Interface (API) service.

Use your own software

For more information, please refer to Submit commission records.



Step 3: Submit commission information

Submit by 1 Mar every year

Authorise your staff to access myTax Portal and perform the submission.

Tips!

- Ensure that the amounts are reported accurately for the commission earners.
- Ensure that you have submitted for all your commission earners.
- Submit early by 10 Feb to avoid last minute rush and to allow qualifying commission earners to enjoy No-Filing Service.

Amend submitted records

To maintain data integrity, IRAS cannot edit or delete submitted records. Commission-paying organisations are required to submit amendment records if there are changes to the:

- Commission earner's ID
- Gross commission amounts

How does the system work?

The system adds up all the gross commission amounts submitted for each commission earner. Therefore, you should submit **only the difference** in the gross commission amount(s) for the **affected** commission earner(s).

For example:

Scenario	Actual Commission (\$)	Original Submission (\$)	Amount to be given in the amendment file (\$)
Amount was under declared	25,000	21,000	4,000
Amount was over declared	6,000	8,000	-2,000

<u>Do not</u> submit an amendment record if the change involves:

- The commission earner's personal particulars (e.g. "Date of Birth", "Designation", etc). However, you will need to email the changes to myTax Mail (select Others > e-Submission > Commission) using your CorpPass
- Submitted information that is more than 2 back years

For example:

If the current year of submission is for commission income earned during the year 2022 (Year of Assessment 2023), the system can only accept submissions for information of 2020 and 2021 (Years of Assessment 2021 and 2022 respectively).



For adjustment of commission income information beyond 2 back years, please email the changes to IRAS via myTax Mail (select Others > e-Submission > Commission) with your CorpPass.

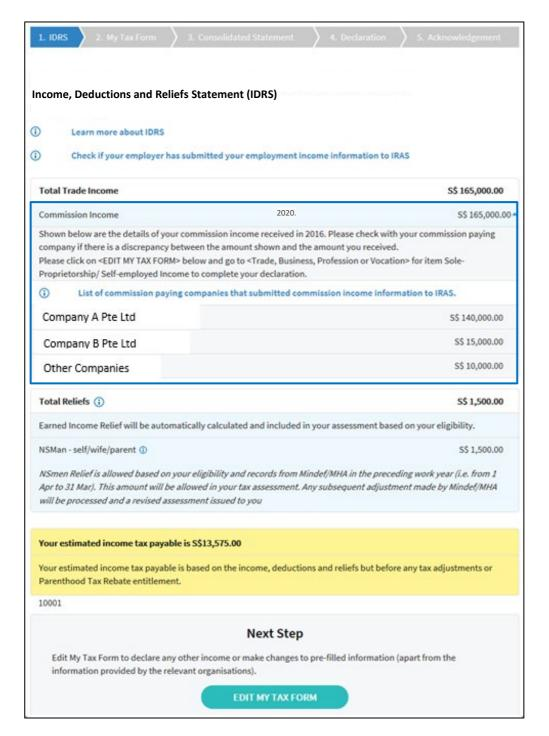
The due date to submit amendment records electronically is on <u>31 Mar</u>. This allows accurate commission income information to be updated into your commission earners' electronic Income Tax Returns before they e-File their income tax.

For more information, please refer to Amend submitted commission income records on IRAS' website.

What should commission earners do during e-Filing?

Commission earners are responsible to ensure that their income details are complete and accurate.

Commission earned from the commission-paying organisation will be pre-filled in the electronic individual Income Tax Return as shown below.



Check and confirm the pre-filled commission

Commission earners should check and confirm that the pre-filled income information is correct.

Total Trade Income S\$ 165,000.00 Commission Income S\$ 165,000.00

Check list of commission paying organisations that submitted income information to IRAS. Complete your 2-line/4-line statement at the Sole-Proprietorship/Self-employed income page under Trade, Business, Profession or Vocation section of My Tax Form.

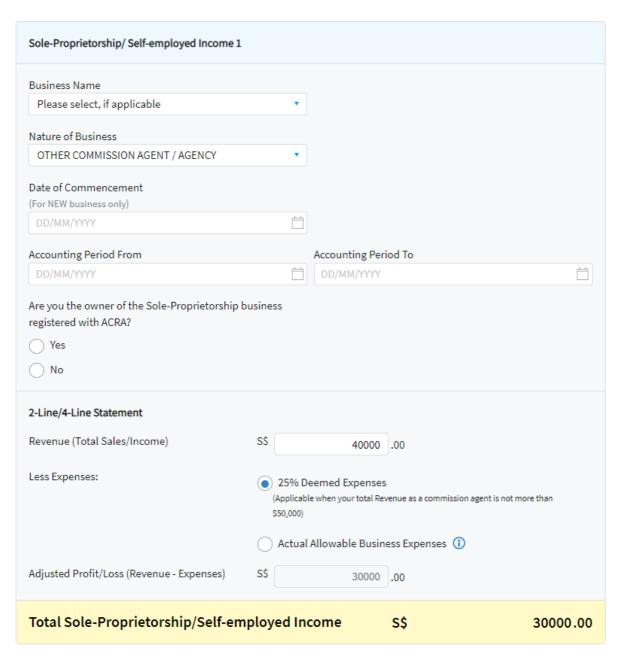
Company A Pte Ltd		S\$ 140,000.00
Company B Pte Ltd		S\$ 15,000.00
Other Companies		S\$ 10,000.00

Note: 1st and 2nd source of commission income are listed separately. If there are other sources of commission income, they will be added together and shown under 'Other Companies'.

Amend income (if necessary) and submit Income Tax Return

If the pre-filled commission amount is incorrect, commission earners are advised to check with their commission-paying organisations and where applicable, to amend the income in the electronic tax return accordingly.

Commission-paying organisations are encouraged to submit the amendment records to IRAS.



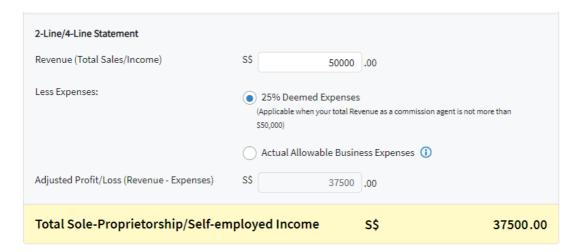
Fields in Income Tax Return	Remarks		
Business Name	Leave it as empty if you did not register your business with ACRA		
Nature of Business	To edit if the prefilled nature of business is incorrect by selecting any of categories below: Broker (Commodity and Futures) Broker (Foreign Exchange) Broker (Stocks, Shares, Bonds) Insurance Agents / Agency		
	Real Estate Agent / Agency		
	Other Commission Agent / Agency		
Date of Commencement	Complete only if you are a new commission agent and has just begun to earn your first dollar of revenue.		
Accounting Period From Accounting Period To	Indicate the start and end date of your accounting period.		
	If you do not have an accounting period, you can complete it as: • Accounting Period From: "01/01/20XX" • Accounting Period To: "31/12/20XX"		
	where 20XX refers to the calendar/basis year in which you earn your commission income (e.g. you will indicate 01/01/2022 to 31/12/2022 when filing your Income Tax Return for the Year of Assessment 2023)		
Did you register your agency/business with ACRA	Select the radio button <no></no> if you did not register your business with ACRA.		
	You should not be entering the commission-paying organisation's busines registration number (i.e. UEN) in this field.		
2-Line / 4-Line Statement	Under the field "Revenue (Total Sales/Revenue)", the amount will be pre-filled based on the commission income submitted by your commission-paying organisation.		
	You should check and confirm that it is correct. You can amend the amount to declare any other sources of commission income such as co-brokering income not reported by your organization (if any). The amount you declare should be the gross amount of commission income, before deducting any allowable business expenses.		
	For claiming of <u>allowable business expenses</u> , please refer to the screenshots below.		

If your total commission income (before deduction of expenses) from all commission sources is:

a) \$50,000 or less

Under the field "Less Expenses:", the commission earner will elect to claim tax deduction based on:

- 25% of gross commission income earned; or
- Actual <u>allowable business expenses</u> incurred by the commission earner.



b) \$50,001 to \$200,000

You can claim tax deduction by deducting the <u>allowable business expenses</u> incurred against your gross commission income/revenue and report this net figure under the field "Adjusted Profit/Loss".

Unlike commission earners with total commission income \$50,000 or less, you <u>cannot</u> claim your allowable business expenses based on 25% prescribed deemed expenses against your gross commission income.



c) More than \$200,000

You will need to complete the 4-line Statement by completing the following fields:

Fields in 4-line	Remarks
Statement	
Revenue (Total	Check and confirm that it is correct. You can amend the amount to declare
Sales/Income)	any other sources of commission income such as co-brokering income not
	reported by your organization (if any).

Gross Profit/Loss	Refers to the amount of revenue after deducting cost of goods sold.
	If your business does not involve the sale of goods, you can enter the gross profit based on the <u>same amount</u> of your gross commission income.
Less Allowable	Enter the amount of <u>allowable business expenses</u> that you have wholly and
Business Expenses	exclusively incurred to derive your commission income.
	Unlike commission earners with total commission income \$50,000 or less, you cannot claim your allowable business expenses based on 25% prescribed deemed expenses against your gross commission income.
Adjusted Profit/Loss	Refers to the taxable profit, after deducting allowable business expense from your gross profit.
	You will not need to enter this amount since this amount will be auto computed after you have entered the 3 figures above.



If your revenue is more than \$500,000, you are also required to submit the certified statement of accounts when filing your Income Tax Return.

Certified statement of accounts comprises the:

- Profit and Loss Account; and
- Balance Sheet

signed by you indicating that the accounts are true and correct.

For more information and sample templates of statement of accounts, please visit IRAS' website on <u>Preparing</u> <u>statement of accounts</u>.



Please note that you must apply for GST registration if the total taxable revenue of all your businesses and income derived from your trade, profession or vocation:

- have exceeded \$1 million at the end of the calendar year; or
- is expected to exceed \$1 million in the next 12 months.

For more details, please refer to IRAS' website on **Do I** need to register for GST.

Introduction to e-Submission of Commission Income		
Published by Inland Revenue Authority of	f Singapore	
Published on 16 Jun 2023		
First edition on 16 Dec 2021		
	The information provided is intended for better general understanding and is not intended to comprehensively address all possible issues that may arise. The contents are correct as at 16 Jun 2023 and are provided on an "as is" basis without warranties of any kind. IRAS shall not be liable for any damages, expenses, costs or loss of any kind however caused as a result of, or in connection with your use of this user guide.	
	While every effort has been made to ensure that the above information is consistent with existing policies and practice, should there be any changes, IRAS reserves the right to vary its position accordingly.	
	© Inland Revenue Authority of Singapore	